

Mounted


LOAD PLATFORM



The AGROVISION Mounted Load Platform is a multifunctional transporting equipment allowing to transport items such as wood, feed, hay or other larger and heavier items.

Features

- Robust CAT-1 linkage.
- Tube structure
- Versatile equipment for small acreage and life style forms.
- High quality welding and surface finishing.
- Angle ribs on floor for extra strength.
- Available in wooden flooring (optional, on request only).



www.indiaagrovision.com



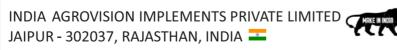
Technical Data

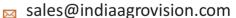
MOUNTED LOAD PLATFORM

DESCRIPTION	A-LP4	A-LP6
FRAME	50 mm Square Tube & 50 mm Angle	
CAPACITY	500 kg (1102 lbs)	1000 kg (2205 lbs)
LOADING FLOOR	3 mm Checker Sheet / Wooden Floor *	
LINKAGE TYPE	CAT-I / CAT-II *	
DEPTH	965 mm (38 inch)	
WIDTH	1220 mm (48 inch)	1830 mm (72 inch)
FLOOR SUPPORT	3 Nos.	5 Nos.
APPROX. WEIGHT	85 kg (187 lbs)	105 kg (231 lbs)
TRACTOR POWER	15-50 HP	20-65 HP
1 feet (foot) = 12 inch • 1 inch = 25.4 mm • 1 kg = 2.205 lbs		

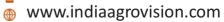
^{**} As a part of ongoing product improvement the company reserves absolute rights to modify the specifications of machine and components therein without any prior notice.











^{*} Optional, not part of standard equipment.